Data Request for English Program Review September 20, 2017

Tracking Students in Basic Skills English

The data presented here was originally produced for Citrus College's revised Student Equity Plan (SEP) in Fall 2016. In year two of funding, the internal evaluation committee agreed upon using the academic year of 2012-2013 to establish cohorts. This allowed for a three year time period (academic years: 2012-13, 2013-14, and 2014-15) to track completion without "spilling" into the year in which SEP funds began to be dispersed (2015-2016).

Information in this Document

This document contains flow charts which illustrate the progression of students **who started at ENGL098**, and follows them through the English course sequence. These flow charts are labeled as follows:

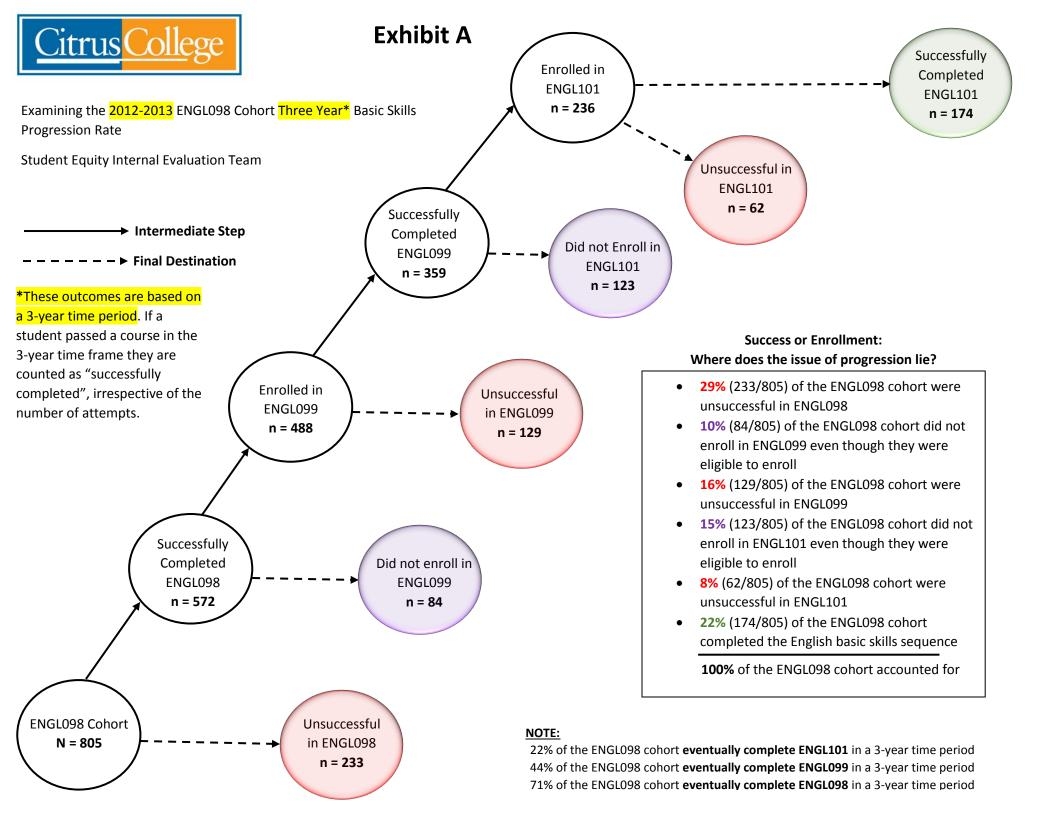
- Exhibit A 3 year progression (12-13 Cohort)
- Exhibit B 3 year progression (13-14 Cohort)
- Exhibit C 2 year progression (14-15 Cohort)
- Exhibit D 1 year progression (15-16 Cohort)

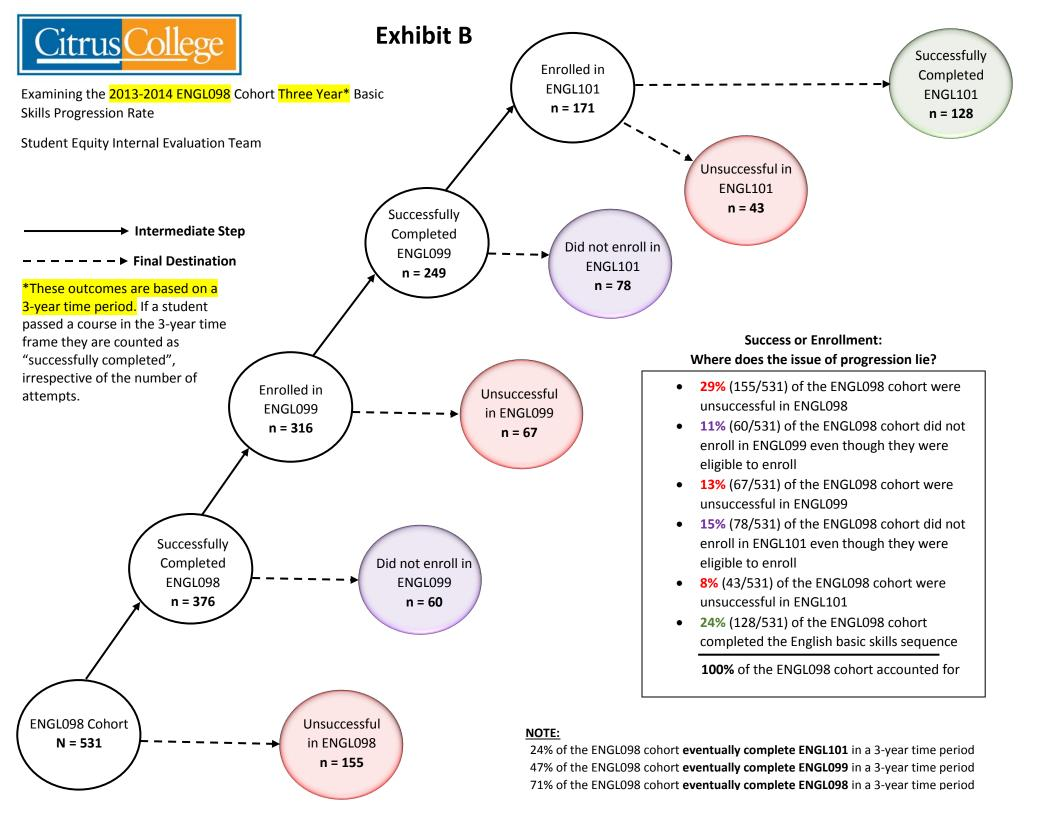
After each Exhibit you will also find data answering the following questions.

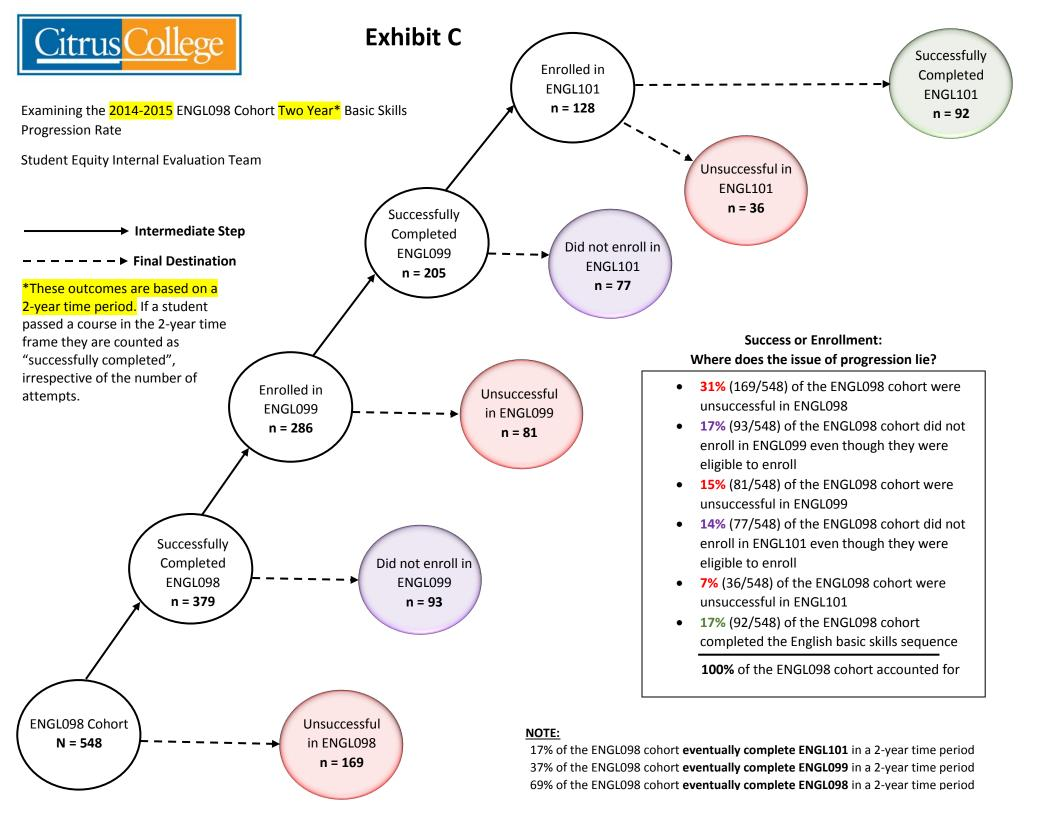
- What percentage of students successfully completed ENGL099?
- What percentage of students who complete 099 then go on to ENGL101?
- Of those who continued to ENGL101, what percentage succeed?

Definitions

Enrollment count is the number of students who earned a grade of A, B, C, D, F, P, NP, FW, or W Success count is the number of students who earned a grade of A, B, C, or P Unsuccessful count is the number of students who earned a grade of D, F, NP, FW, or W







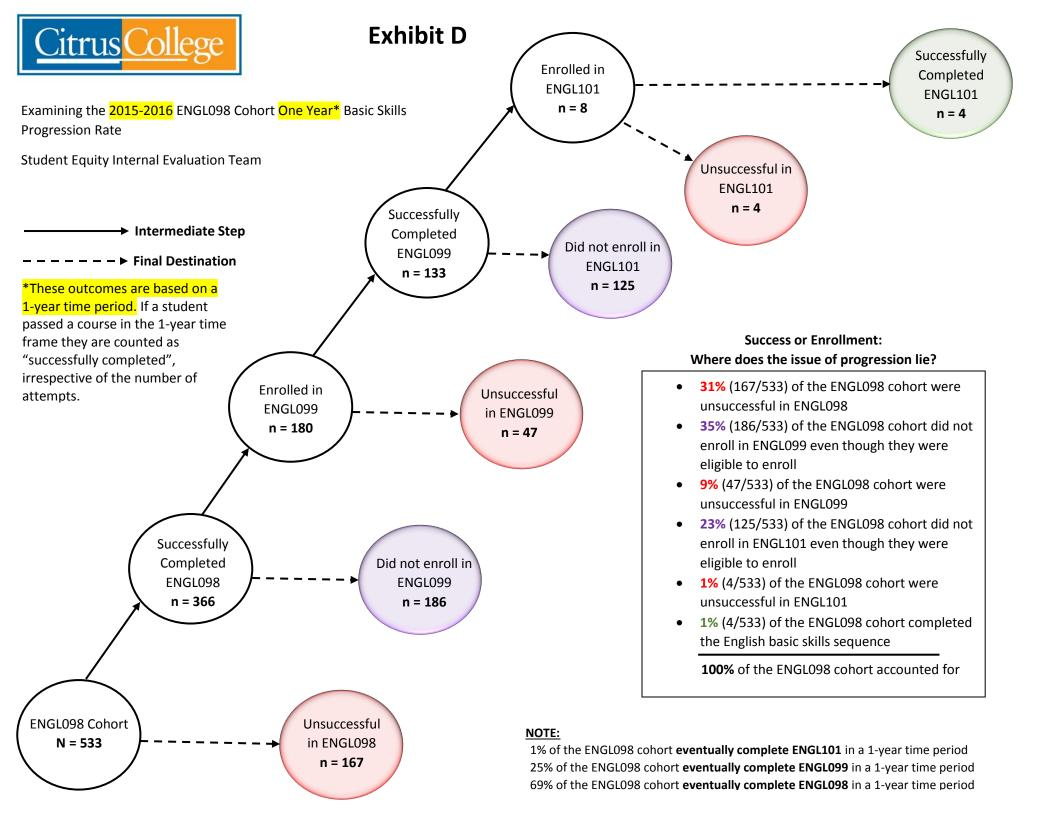


Exhibit A

- What percentage of students complete 99?
 - 74% (359/488) successfully complete ENGL099
- What percentage of students who complete 99 then go on to 101?
 - o 66% (236/359) successfully completed ENGL099 and enrolled in ENGL101
- Of those who continued to ENGL101, what percentage succeed?
 - Of the 236 students that enrolled in ENGL101 (after successfully completing ENGL099), 74% (174/236) successfully completed ENGL101

Exhibit B

- What percentage of students complete 99?
 - o **79%** (249/316) successfully complete ENGL099
- What percentage of students who complete 99 then go on to 101?
 - o 69% (171/249) successfully completed ENGL099 and enrolled in ENGL101
- Of those who continued to ENGL101, what percentage succeed?
 - Of the 171 students that enrolled in ENGL101 (after successfully completing ENGL099), 75% (128/171) successfully completed ENGL101

Exhibit C

- What percentage of students complete 99?
 - o 72% (205/286) successfully complete ENGL099
- What percentage of students who complete 99 then go on to 101?
 - o 62% (128/205) successfully completed ENGL099 and enrolled in ENGL101
- Of those who continued to ENGL101, what percentage succeed?
 - Of the 128 students that enrolled in ENGL101 (after successfully completing ENGL099), 72% (92/128) successfully completed ENGL101

Exhibit D

- What percentage of students complete 99?
 - o 74% (133/180) successfully complete ENGL099
- What percentage of students who complete 99 then go on to 101?
 - o 6% (8/133) successfully completed ENGL099 and enrolled in ENGL101
- Of those who continued to ENGL101, what percentage succeed?
 - Of the 8 students that enrolled in ENGL101 (after successfully completing ENGL099), 50% (4/8) successfully completed ENGL101