

DISCUSSIONS


Click on the "breadcrumbs" (...) in the right hand corner. Scroll to ADD RUBRIC.



ASSIGNMENTS

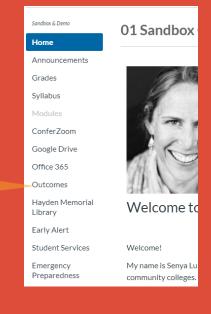
After saving an assignment, click on the gray +RUBRIC button.

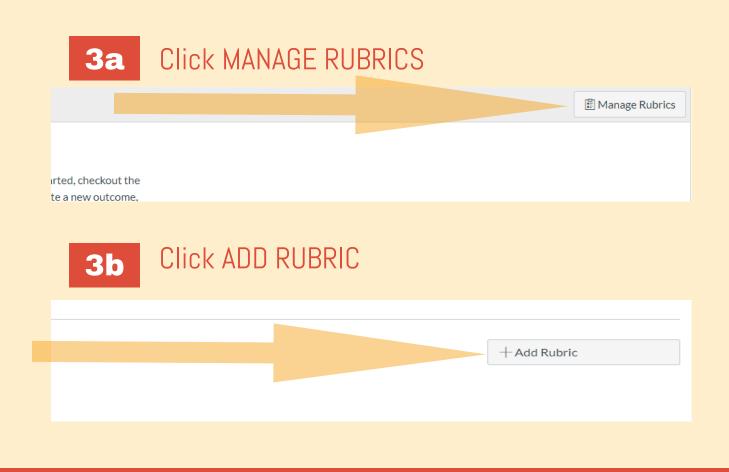
This will open a field where you can select and existing rubric or create a new rubric specific to the assignment.



OUTCOMES

Click OUTCOMES on the left navigation menu





Edit the fields using the pencil icon and the plus sign. Delete fields with the trash can. Add fields with + CRITERION.



RESOURCES