

Citrus College Employees

As of fall 2022, Citrus College had 754 employees, including 168 full-time faculty (22%), 277 adjunct faculty (37%), 34 managers (5%), 30 supervisor/confidential (4%), and 245 classified staff (32%).

Table 5.1 Citrus College Employees, Fall 2018 to Fall 2022

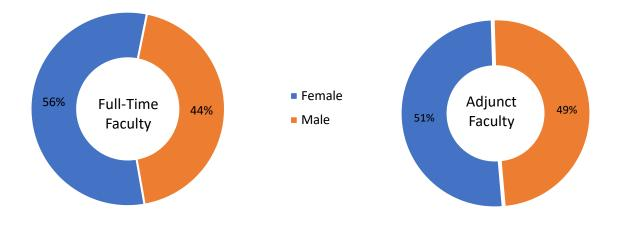
| | Fall 2018 | | Fall 2019 | | Fall 2020 | | Fall 2021 | | Fall 2022 | |
|-------------------------|-----------|------|-----------|------|-----------|------|-----------|------|-----------|------|
| | N | % | N | % | N | % | N | % | N | % |
| Full Time Faculty | 172 | 21% | 175 | 21% | 170 | 22% | 163 | 21% | 168 | 22% |
| Adjunct Faculty | 324 | 39% | 318 | 39% | 268 | 35% | 292 | 38% | 277 | 37% |
| Manager | 30 | 4% | 32 | 4% | 33 | 4% | 36 | 5% | 34 | 5% |
| Supervisor/Confidential | 30 | 4% | 25 | 3% | 26 | 3% | 24 | 3% | 30 | 4% |
| Classified | 268 | 32% | 266 | 33% | 262 | 34% | 249 | 33% | 245 | 32% |
| Citrus College Total | 824 | 100% | 816 | 100% | 759 | 100% | 764 | 100% | 754 | 100% |

Faculty Demographics – Fall 2022

Among Citrus College faculty members, there are more female than male. In fall 2022, there were 168 full-time faculty and 277 adjunct faculty. Fifty-six percent of the full-time faculty and 51% of the adjunct faculty were female.

Figure 5.1 Full-time faculty by Gender, Fall 2022

Figure 5.2 Adjunct faculty by Gender, Fall 2022

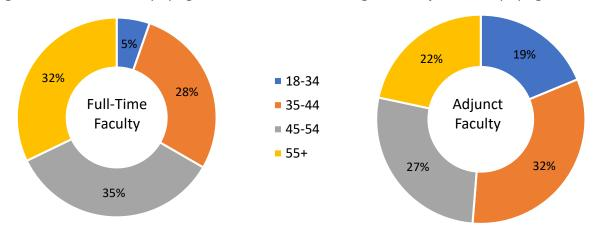




Adjunct faculty tend to be younger than full-time faculty. About half of the adjunct faculty were 45 or older, compared to 67% of the full-time faculty. In addition, 19% of the adjunct faculty were under age 35 while 5% of the full-time faculty were in the same age group.

Figure 5.3 Full-time Faculty by Age, Fall 2022

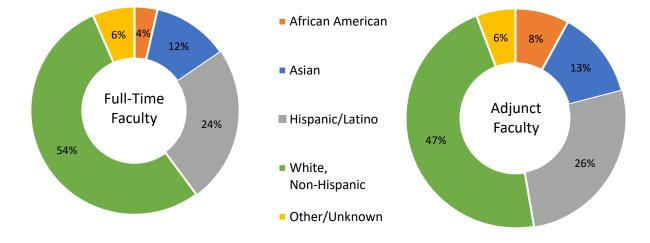
Figure 5.4 Adjunct Faculty by Age, Fall 2022



Among the full-time faculty members, 54% were White, 24% were Hispanic/Latino, 12% were Asian, and 4% were African American. Adjunct faculty were just as diverse with 47% White, 26% Hispanic or Latino, 13% Asian, and 8% African American.

Figure 5.5
Full-time Faculty by Race/Ethnicity, Fall 2022

Figure 5.6 Adjunct Faculty by Race/Ethnicity, Fall 2022





Staff and Management Demographics – Fall 2022

Citrus College strives to maintain a diverse environment on campus. In fall 2022, 51% of the staff (management, supervisor/confidential, and classified) were female and 27% were 55 or older. The college staff was made up of 30% White, 42% Hispanic/Latino, 8% Asian, and 4% African American.

Figure 5.7 Staff and Management by Gender, Fall 2022

Figure 5.8 Staff and Management by Age, Fall 2022

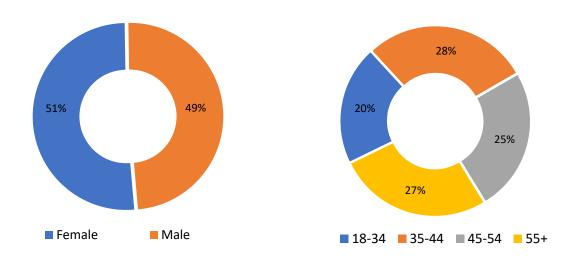
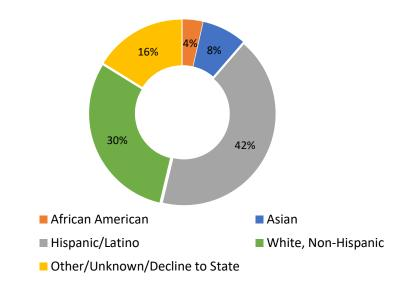


Figure 5.9 Staff and Management by Race/Ethnicity, Fall 2022



Source: Banner/Human Resources